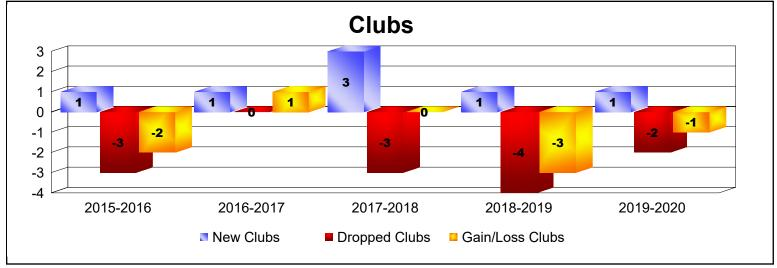
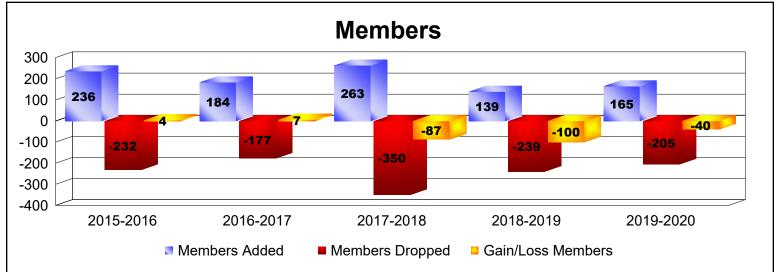
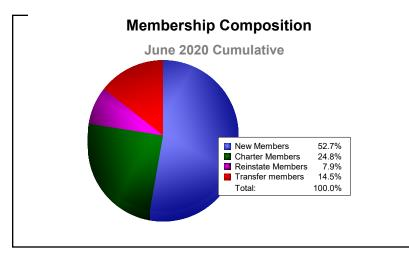
District 4 C3

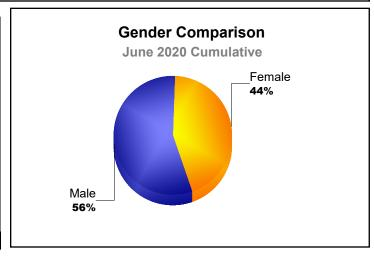
As of June 2020 Cumulative

Year	New Clubs	Dropped Clubs	Gain/ Loss Clubs	New Members	Charter Members	Reinstate Members	Transfer Members	Total Member Added	Total Members Dropped	Gain/ Loss Members
2015-2016	1	-3	-2	187	23	17	9	236	-232	4
2016-2017	1	0	1	125	47	3	9	184	-177	7
2017-2018	3	-3	0	147	78	18	20	263	-350	-87
2018-2019	1	-4	-3	86	21	19	13	139	-239	-100
2019-2020	1	-2	-1	87	41	13	24	165	-205	-40
Average	1	-2	-1	126	42	14	15	197	-241	-43









MBR0065 Page 1 of 1 7/7/2020 3:39:11AM